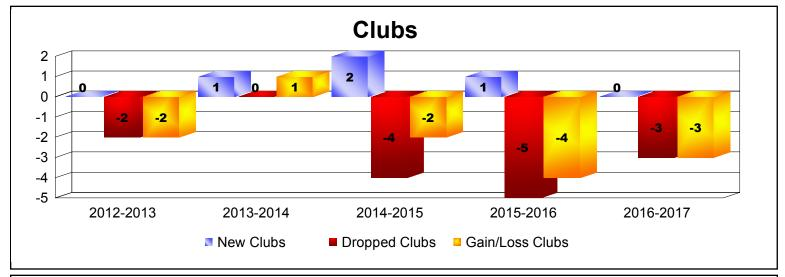
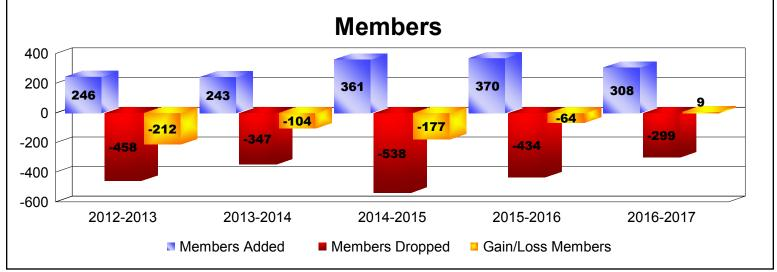
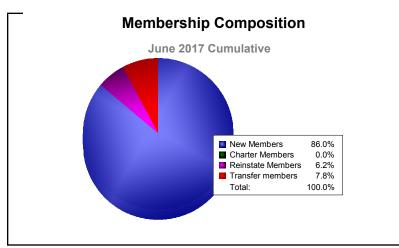
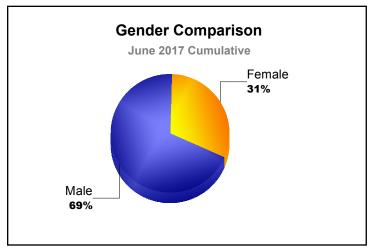
District 108AB As of June 2017 Cumulative

Year	New Clubs	Dropped Clubs	Gain/ Loss Clubs	New Members	Charter Members	Reinstate Members	Transfer Members	Total Member Added	Total Members Dropped	Gain/ Loss Members
2012-2013	0	-2	-2	206	0	24	16	246	-458	-212
2013-2014	1	0	1	194	22	15	12	243	-347	-104
2014-2015	2	-4	-2	220	67	7	67	361	-538	-177
2015-2016	1	-5	-4	233	23	16	98	370	-434	-64
2016-2017	0	-3	-3	265	0	19	24	308	-299	9
Average	1	-3	-2	224	22	16	43	306	-415	-110









MBR0065 Page 1 of 1 7/21/2017 12:49:36PM